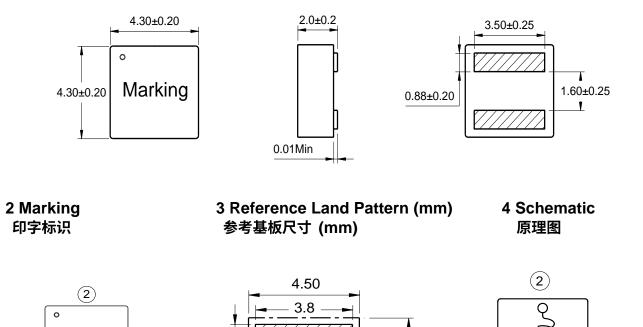


1 Appearance and dimensions (mm) 外形尺寸(mm)

Outline: 产品概要

- Magnetic shielded structure: excellent resistance to electro magnetic interference(EMI). 磁屏蔽结构: 抗电磁干扰(EMI)性能强。
- A composite structure, ultra low buzz noise. 一体成型结构,超低蜂鸣噪音。
- Low loss, high efficiency, wide application frequency. 低损耗,高效率,应用频率宽。
- Lightweight design, save space, suitable for high density SMT. 轻薄型设计,节省空间,适合高密度贴装。
- Die-casting by low loss alloy powder: low impedance, small parasitic capacitance. 低损耗合金粉末压铸:低阻抗,寄生电容小。
- Operating temperature : -40°C ~ +125°C (Including coil's temperature rise)
 工作温度: -40°C ~ +125°C (包含线圈发热)



2.45 4.50



深圳市科达嘉电子有限公司 SHENZHEN CODACA ELECTRONIC CO., LTD

Marking

(1)

TEL: +86 755 89585372 FAX: +86 755 8 http://www.codaca.com E-mail: codaca

FAX: +86 755 89585280 E-mail: codaca@codaca.com

This product is not authorized for use in any application related to safety. Specification subject to change without notice.Please check web site for latest information.

1.2

1

5 Electrical characteristics 电气特性

Part No. 品名			. (mΩ) 电阻	currei	Saturation current (A) 饱和电流 ※2		Temperature rise current (A) 温升电流 ※3	
	±20%	Typical	Max.	Typical	Max.	Typical	Max.	
CSEB0420H-47NM	0.047	1.25	1.55	50.0	40.0	38.0	34.0	
CSEB0420H-R22M	0.22	3.30	3.80	18.8	16.0	17.0	15.5	
CSEB0420H-R47M	0.47	5.80	6.70	12.1	10.5	13.5	12.5	
CSEB0420H-R56M	0.56	6.80	8.00	11.8	10.3	13.0	12.0	
CSEB0420H-R68M	0.68	8.50	9.60	10.5	8.6	12.0	10.7	
CSEB0420H-R82M	0.82	9.70	11.0	9.00	7.40	11.6	10.3	
CSEB0420H-1R0M	1.00	11.5	13.5	8.40	7.00	10.0	8.60	

■ All data is tested based on 25°C ambient temperature. 所有数据基于环境温度 25°C条件下测试。

- ※1 Inductance measure condition at 100kHz, 0.1V. 电感测试条件为 100kHz, 0.1V。
- ※2 Saturation current: the actual value of DC current when the inductance decrease 30% of its initial value. 饱和电流: 电感值下降其初始值的 30%时所加载的实际直流电流值。
- ※3 Temperature rise current: the actual value of DC current when the temperature rise is ΔT40°C(Ta=25°C). 温升电流: 使产品温度上升到 ΔT40°C时所加载的实际直流电流值(Ta=25°C)。
- ※ Special remind: Circuit design, component placement, PCB size and thickness, cooling system and etc. all will affect the product temperature. Please verify the product temperature in the final application. 特别提醒:线路设计,组件布局,印刷线路板(PCB)尺寸及厚度,散热系统等均会影响产品温度。 请务必在最终应用时,验证产品发热状况。

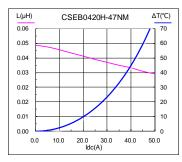


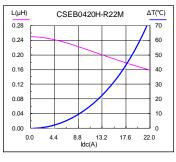
 TEL: +86 755 89585372
 FAX: +86 755 89585280

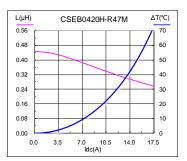
 http://www.codaca.com
 E-mail: codaca@codaca.com

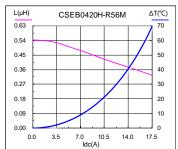
Molding Power Choke CSEB0420H Series

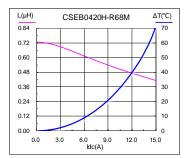
6 Saturation current VS temperature rise current curve 饱和电流 VS 温升电流曲线



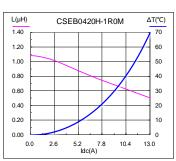








L(µH)	CSEB0420H-R82M	T(°C)
1.05		70
0.90		60
0.75		50
0.60		40
0.45		30
0.30		20
0.15		10
0.00		0
0.	0 3.0 6.0 9.0 12.0 15. Idc(A)	0



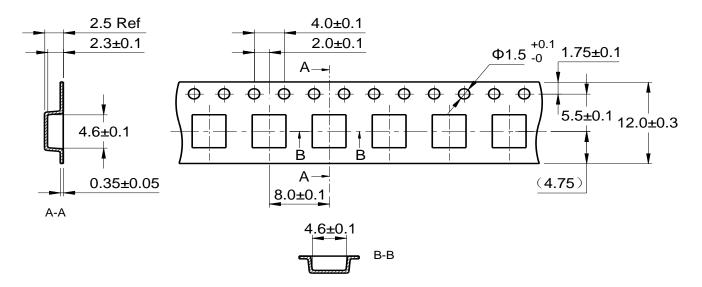


TEL: +86 755 89585372 FAX: +86 755 89585280 http://www.codaca.com E-mail: codaca@codaca.com



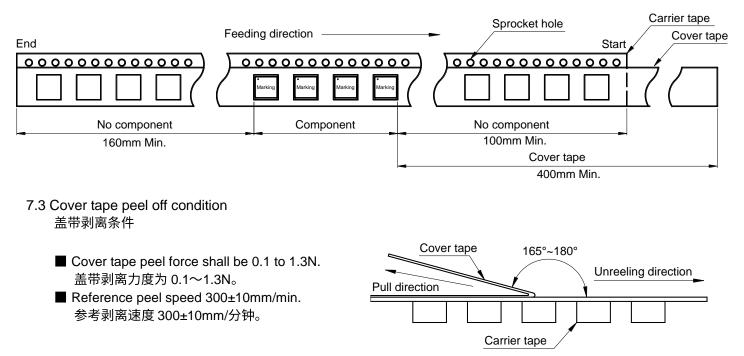
7 Packing specification 包装规格

7.1 Carrier tape dimensions (mm) 载带尺寸(mm)



- ※ Packing is referred to the international standard IEC 60286-3. 包装参照国际标准 IEC 60286-3。
- 7.2 Tape direction

捆包方向

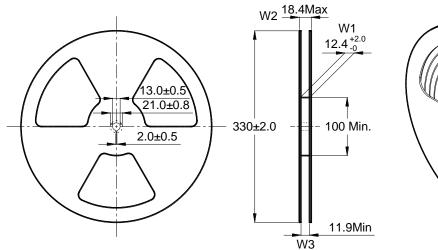


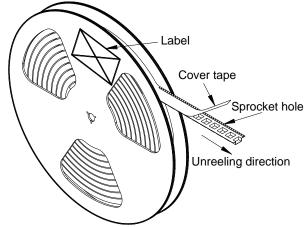
深圳市科达嘉电子有限公司 SHENZHEN CODACA ELECTRONIC CO., LTD

TEL: +86 755 89585372 FAX: +86 755 89585280 http://www.codaca.com E-mail: codaca@codaca.com

This product is not authorized for use in any application related to safety. Specification subject to change without notice.Please check web site for latest information.

7.4 Reel dimensions (mm) 卷盘尺寸(mm)





- 7.5 Carton dimensions and packing quantity 包装箱尺寸和包装数量
 - Inner Carton: 340×340×95mm 内包装盒

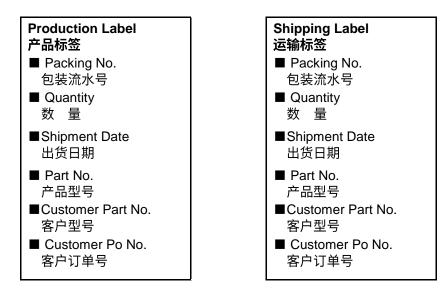
■ Out Carton : 355×355×385mm 外包装箱

Product Series	Quantity / Reel	Inner Carton Quantity	Out Carton Quantity
产品系列	数量 / 卷	内盒 包装数量	外箱 包装总数量
CSEB0420H	2000pcs	(2000×4) = 8000pcs	(8000×3) = 24000pcs

7.6 Label making

标签标识

The following items will be marked on the tray of product label and shipping label. 以下项目将明确标识于产品吸塑盘标签以及运输标签上。



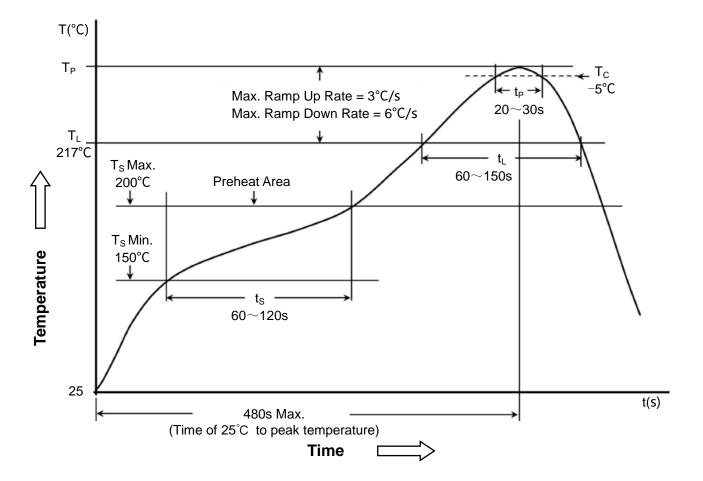
深圳市科达嘉电子有限公司 SHENZHEN CODACA ELECTRONIC CO., LTD

TEL: +86 755 89585372 FAX: +86 755 89585280 http://www.codaca.com E-mail: codaca@codaca.com

This product is not authorized for use in any application related to safety. Specification subject to change without notice.Please check web site for latest information.

8 Soldering specification 焊接规格

8.1 Reflow profile for SMT components SMT 回流焊温度曲线



8.2 Classification of peak package body temperature (T_P) 封装体峰值温度(T_P)分类

	Package Thickness	Package Volume 			
	封装厚度	<350 mm ³	$350\sim 2000 \text{ mm}^3$	>2000 mm ³	
PB-Free Assembly 无铅装配	<1.6mm	260°C	260°C	260°C	
	1.6~2.5mm	260°C	250°C	245°C	
	≥2.5mm	250°C	245°C	245°C	

※ Reflow is referred to standard IPC/JEDEC J-STD-020D. 回流焊参照标准 IPC/JEDEC J-STD-020D。



 TEL: +86 755 89585372
 FAX: +86 755 89585280

 http://www.codaca.com
 E-mail: codaca@codaca.com

9 Notice of Use 使用注意事项

- 9.1 Product in packing storage condition : temperature 5~40°C, RH≤70%. 产品在包装中的保存条件: 温度 5~40°C,相对湿度小于等于 70%。 If taking out for use, the remaining products should be sealed in plastic bags and preserved in accordance with the above conditions, to avoid oxidation of terminals (electrodes), affecting soldering status. 如果取出使用,剩余的产品请用胶袋密封按照以上条件保存,避免端子(电极)氧化,影响焊接状态。
- 9.2 A storage of Codaca Electronic products for longer than 12 months is not recommended, Within other effects, the terminals may suffer degradation, resulting in bad solderability. Therefore, all products shall be used within the period of 12 months based on the day of shipment. 科达嘉电子产品储存期不建议超过 12 个月,在其他影响下,端子可能会退化,导致焊接性差。因此,所有产品应使用在 12 个月内以出货日为基础。
- 9.3 Do not keep products in unsuitable storage conditions, such as areas susceptible to high temperatures, high humidity, dust or corrosion. 请不要将产品保存于高温、高湿、有尘埃、腐蚀性气体的不适合环境中。
- 9.4 Always handle products with care. 请小心轻放,避免由于产品的跌落或取用不当而引致的损坏。
- 9.5 Don't touch electrodes directly with bare hands as oil secretions may inhibit soldering. Always ensure optimum conditions for soldering. 手上的油脂会导致可焊性降低,应避免用手直接接触端子。
- 9.6 When this product will be used on a similar or new project to the original one, sometimes it might be unable to satisfy the specifications due to different condition of usage. 当本产品应用于相似或新的产品上时,电性可能因使用条件的不同而与规格产生一定出入。
- 9.7 This inductor itself does not have any protective function in abnormal condition, such as overload, short-circuit, open-circuit conditions, etc. Therefore, it shall be confirmed that there is no risk of smoke, fire, dielectric withstand voltage, insulation resistance, etc., or use in abnormal conditions protective devicesor protection circuit in the end product. 在过载、短路、开路等不正常条件下,本电感产品无任何自我保护功能。因此,请确保产品使用中不含烟、火、高压、绝缘等危险使用条件,或使用在不正常条件下的保护作用装置或电路中。
- 9.8 Hi-Pot test with higher voltage than spec value will damage insulating material and shorten its life. 高电压绝缘测试会对本产品绝缘材料造成损伤,并缩短产品寿命。
- 9.9 If using in potting compound, the magnet wire coating might be damaged, please consult with us. 如果将本产品用于埋制复合组件,有可能会对本产品的金属线表层造成腐蚀,请咨询本公司。
- 9.10 Refrain from rinsing coils. If necessary, please consult with us. 请不要清洗产品,如果需要清洗,请咨询本公司。



 TEL: +86 755 89585372
 FAX: +86 755 89585280

 http://www.codaca.com
 E-mail: codaca@codaca.com